Issuer/Name of transaction:		SuperDrive Investments (RF) Ltd	
Programme Administrator		Stonehage Fleming Corporate Services (Pty) Ltd	
Originator and Servicer		BMW Financial Services (South Africa) Proprietary Limited	
Rating Agency		Moody's Investors Service Inc	
Asset Class		Asset Backed Securitisation	
Underlying Assets		Vehicle Instalment Sale Agreements	
Reporting Currency for Assets and Liabilities		ZAR	
Original issued amount including subordinated loans		2,000,000,000	
Current issue outstanding		3,618,000,000	
State of transaction		Revolving	
Date report prepared		19 February 2024	
Current Period asset cut-off date (Determination Date)		31 January 2024	
Interest Period:	From (including)	21 November 2023	
	To (excluding)	21 February 2024	
Interest Payment Date		21 February 2024	
BMW		92	
Day count convention		Following business day	
Rate reset date		21 November 2023	
Reference rate		8.367%	(3 Month JIBAR)
		11.750%	(Prime - Average for the period)
			-

Notes	Class A13	Class A14	Class A15	Class A16	Class A17
JSE Code	SPDA13	SPDA14	SPDA15	SPDA16	SPDA17
ISIN Code	ZAG000161787	ZAG000178658	ZAG000178666	ZAG000188764	ZAG000188772
Date issued	21 August 2019	23 August 2021	23 August 2021	22 August 2022	22 August 2022
Legal Maturity	21 August 2028	21 August 2030	21 August 2030	21 August 2031	21 August 2031
Step-up call date (Scheduled Maturity Date)	21 August 2024	21 August 2024	21 August 2026	21 August 2025	21 August 2027
Original Moody's Rating	A3/Aaa.za	Aaa.za/Baa1(sf)	Aaa.za/Baa1(sf)	Aaa.za/Baa1(sf)	Aaa.za/Baa1(sf)
Current Moody's Rating	Baa1 (sf) / Aaa.za (sf)	Aaa.za/Baa1(sf)	Aaa.za/Baa1(sf)	Aaa.za/Baa1(sf)	Aaa.za/Baa1(sf)
Original Balance	1,099,000,000	750,000,000	750,000,000	418,000,000	601,000,000
Balance at start of period	1,099,000,000	750,000,000	750,000,000	418,000,000	601,000,000
Principal distributed in period	0.00	0.00	0.00	0.00	0.00
Principal received in period	0.00	0.00	0.00	0.00	0.00
Balance at end of period	1,099,000,000	750,000,000	750,000,000	418,000,000	601,000,000
Loss on tranche	0.00	0.00	0.00	0.00	0.00
Bond Factor before Payment	100.00%	100.00%	100.00%	100.00%	100.00%
Bond Factor after Payment	100.00%	100.00%	100.00%	100.00%	100.00%
Original tranching %	23.78%	26.15%	20.73%	11.55%	16.61%
Tranching % at start of period	30.38%	20.73%	20.73%	11.55%	16.61%
Tranching % at end of period	30.38%	20.73%	20.73%	11.55%	16.61%
Original credit enhancement %	53.87%	26.15%	20.73%	33.72%	16.61%
Credit enhancement % at start of period	54.41%	48.10%	48.10%	42.09%	45.40%
Credit enhancement % at end of period	54.74%	48.46%	48.46%	42.50%	45.79%
Reference Rate	8.367%	8.367%	8.367%	8.367%	8.367%
Margin or Fixed Rate	1.43%	1.19%	1.31%	1.20%	1.34%
Coupon Rate	9.797%	9.557%	9.677%	9.567%	9.707%
Step-up rate	Reference rate + 0.4%	Reference rate + 0.4%	Reference rate + 0.4%	Reference rate + 0.4%	Reference rate + 0.4%
Interest Accrued in period	27,138,495	18,066,658	18,293,507	10,079,686	14,704,642
Interest Payment	27,138,495	18,066,658	18,293,507	10,079,686	14,704,642
Interest shortfall	0.00	0.00	0.00	0.00	0.00
Cumulative interest shortfall	0.00	0.00	0.00	0.00	0.00

The Class A1, A2, A3, A4, A5, A6, A7, A8, A9, A10, A11 and A12 notes are not reflected above, as these have been repaid in full, at the relevant maturity date and hence have a zero balance.

Aggregate principal re	econciliation
Opening balance	3,618,000,000
Repayment Tap issue	-
Closing balance	3,618,000,000
Balance at inception % change for the quarter	2,000,000,000 0.00%

Principal redemption calculation

	Opening balance	(Redemption)/Issue	
	-	-	
Reserve Fund	36,180,000	-	
Total unwind	-	-	
	-	-	
Total notes	3,618,000,000	-	
Subordinated loans	904,500,000	-0	

•

Principal Deficiency on Determination Date

Page 52 - Programme Memorandum

the amount, if any, by which the Potential Redemption Amount exceeds the remaining cash in the Pre-Enforcement Priority of Payments as at any Determination Date after the payment of or provision for items 11.1.1 to 11.1.7 (both inclusive) in the Pre-Enforcement Priority of Payments

Potential redemption amount

Closing balance of performing assets at the previous determination date
Assets purchased during the period
Assets sold during the period
Less: Closing balance of performing assets at the current determination date
Plus: Principal deficiency at the previous determination date
Less: Cash remaining after payment of items 11.1.1 to 11.1.7 ito pre-enforcement priority of payments
Principal Deficiency

Principal deficiency Ledger

Principal deficiency prior period	-
Principal deficiency current period	-
Principal Balance at the end of the reporting period	-

Performing loans	31 January 2024
Beginning of the reporting period	4,004,170,662
Loans transferred in	668,432,289
Loans transferred out	(8,804,783)
Transfer to non performing loans	(20,985,799)
Other movement	(475,903,881)
End of reporting period	4,166,908,489

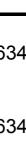
Total Assets	Amount	%
Performing Portfolio loans	4,166,908,489	92.58%
Non-Performing portfolio loans	333,916,816	7.42%
Total	4,500,825,305	100.00%

Required amount	Required level
-	-
36,180,000	36,180,000
-	-
-	-
3,618,000,000	-
904,500,000	904,500,000
31-Jan-24	

4,004,170,662
668,432,289
(8,804,783)
(4,166,908,489)
-
1,597,885,779

Subordinated loans and reserves - BMW Finance	cial Services
Subordinated Loan No.1	
Balance at transaction close	600,693,634
Balance at the beginning of reporting period	600,693,634
Bad debt write-off against Subordinated Loan in this quarter	-
Repayment of sub-ordinated loan	-
Balance after IPD	600,693,634
Subordinated Loan No. 2	
Balance at transaction close	303,806,367
	000,000,007
Balance at the beginning of reporting period	303,806,367
Bad debt write-off against Subordinated Loan in this quarter	-
Increase in sub-ordinated loan at tap issue date	-
BMW	-
Balance after IPD	303,806,367
Excess spread	
Balance at transaction close	_
Required amount	n/a
Balance at the beginning of reporting period	1,003,130,813
Cash portion	1,003,012,432
Portion invested in assets	118,381
Reduction in excess spread portion invested in assets	(4,000,400,040)
Interest capitalised for the quarter	(1,003,130,813)
Transfer to priority of payments	-
Excess spread generated during the period	1,042,513,722
Utilisation of excess spread during the period	
Balance at the end of IPD	1,042,513,722
Reserve Fund (within Notice Deposit Account)	
Balance at transaction close	36,180,000
Required amount	36,180,000
Balance at the beginning of reporting period	36,180,000
Transfer from priority of payments	<u> </u>
Balance at the end of IPD	36,180,000
Call Account	
Balance at the beginning of the reporting period	554,365,045
Top up net of transfer out	(659,627,506)
Net outflow from redemption / issue of notes	-
	(105,262,461)
Other movements during the quarter	515,346,049
Balance at the end of reporting period	410,083,588
Closing cash balance at quarter-end	446,263,588

Key events during the period: None



Quarterly Cash Flows	
1. Monies Received during the period	
Bondholders and Sub-ordinated Debt Providers	7,144,756
Proceeds from the issue of notes	-
Proceeds from the sale of assets (buyback)	7,144,756
Reserve fund increase for tap issue Subordinated loan received	-
Purchase Reserve	-
Liquidity facility provider	-
Capital Collections	484,874,109
Installments - Capital Installments - Capital of which Prepayments	162,571,942 13,316,456
BMW	308,985,712
	4 000 040 040
Reserves released Excess Spread (Cash after previous PoP)	1,039,310,813 1,003,012,432
Excess Spread (Cash and previous 1 or) Excess Spread (Invested in assets at previous PoP)	118,381
Reserve Fund	36,180,000
Interest Received	158,658,783
Interest from instalments Settlement revenue	139,128,263 5,191,217
Admin fee	1,976,820
Interest earned on collections ("Call account interest")	11,592,339
Interest earned on Reserve Fund	770,144
Interest on Excess Spread	
Other Income	12,764,671
Recoveries from non-performing loans- Repos	6,763,475
Recoveries from non-performing loans - Legal debtors	3,830,997
Fee income	1,641,284
Derivative interest received SARS refund	(1,030,486)
Interest on current account recovered	1,559,400
TOTAL	1,702,753,133
2. Monies Allocation	
Expenses and Interest	104,867,354
Senior Expenses	16,584,366
Recoveries from non-performing loans - Legal debtors Derivative counterparty expenses	-
Interest due on notes	88,282,988
Purchase Reserve	-
Top up - Assets already purchased Top up - Assets to be purchased	668,432,289 163,595,429
Capital collection surplus over top-up	(340,008,853)
Transfer to Reserve Fund (new required amount)	36,180,000
Preference Dividend paid	-
Redemption of Capital	
Redemption of Capital Class notes	_
Other Monies Allocated	27,054,809
Subordinated loan interest Subordinated loan capital	27,054,809
Suborumateu Ivan Capital	-
Total Excess Spread	1,042,632,104
Excess spread (unutilised) - held in cash	1,042,513,722
Excess spread (unutilised) - held in assets	118,381
TOTAL	1,702,753,133
	.,. 02,100,100

	Swap information		
Type of swap	Floating (Prime) for floating (3-month JIBAR)		
Current Moody's rating of swap counterparty	Baa1		
Moody's rating trigger	Prime-1.za / Aa3.za		
Maturity date of swap agreement	The later of the Legal Final Maturity Dates of the Notes issued und the Programme on the Trade Date and the day on which Principal Amount Outstanding in respect of all Notes issued on the Trade D zero.		
Hedging	All prime-linked assets of the issuer are hedged into JIBAR rate inke assets		
Notional	3,618,000,000.00		
Swap margin	(3-month JIBAR + 142bps) - (Prime rate - 1.85%)		
Counter party	Standard Bank of South Africa		
Interest Received Day Count Receivable/(Payable)	9.79% 92 (1,030,486)		
Net interest payable on Swaps	(1,030,486)		


BMW

Portfolio covenants	Covenant	Current leve
Weighted average balloon payment not > 40%	40%	21.30
Used Vehicles<= 50%	50%	49.63
Weighted average seasoning must be >= 12 months	12	32.3
Weighted average margin >= prime less 0.75%	-0.75	0.7
Originated by Direct sales	10%	1.79
Single obligor ledger <= ZAR 2 500 000	R 2,500,000	R 2,298,0

Portfolio covenants	Covenant	Current level	Breached? Yes/No	
Weighted average balloon payment not > 40%	40%	21.30%	No	
Used Vehicles<= 50%	50%	49.63%	No	
Weighted average seasoning must be >= 12 months	12	32.34	No	
Weighted average margin >= prime less 0.75%	-0.75	0.76	No	
Originated by Direct sales	10%	1.79%	No	
Single obligor ledger <= ZAR 2 500 000	R 2,500,000	R 2,298,029	No	
Geographical covenant	85%	56.74%	No	
Gauteng				
Western Cape	40%	11.14%	No	
Eastern Cape	25%	2.89%	No	
Free State	25%	2.13%	No	
Kwa-Zulu Natal	40%	17.23%	No	
Limpopo	25%	2.99%	No	
Mpumalanga	25%	3.63%	No	
North West	25%	2.39%	No	
Northern Cape	25%	0.71%	No	
Unclassified	2%	0.15%	No	

she

Max balloon payment must be <= 70%	70%	69.87%	No	
GFV portion of pool must be < 30%	30%	11.10%	No	



Early amortisation triggers	Yes/No
The Administrator and the Servicer agree that the Programme should wind-down prior to the Programme Termination Date	No
A breach of a Portfolio Covenant and such breach is not remedied by the Issuer within a period of fifteen days of such breach having occurred	No
A breach of a Performance Covenant and such breach is not remedied by the Issuer within a period of fifteen days of such breach having occurred	No
A Servicer Default occurred	No
An Event of Default occurs and an Enforcement Notice is delivered by the Guarantor SPV	No
A failure by the Issuer to redeem any Tranche of Notes on the Scheduled Maturity Date of such Tranche of Notes	No
A balance of more than R5m or 5% of the principal amount of the Notes, whichever is greater, remains in the Asset Purchase Ledger for more than two Payment Dates	No
Failure by the Issuer to maintain the Reserve Fund at the Reserve Fund Required Amount on two consecutive Payment Dates	No
A Hedge Counterparty Default occurs and no replacement Hedge Counterparty is appointed by the second Payment Date following such default	No
The Programme Wide Liquidity Facility Agreement is terminated and no replacement Liquidity Facility Provider is appointed by the second Payment Date following such termination	No

Delinquent participating assets**	Quarter end
Number of loans	34
Asset value	12,664,659
BMW	

Performance covenants	Test		Current	Previous quarter	In Breach?	
Principle deficiency ledger	A positive balance > than R100k is reprincipal deficiency ledger on two consected ates AND % outstanding balance of the month rolling ave basis that are > 60 be days in arrears is > 2%	cutive payment e assets on a 3	No	No	No	
Arrears trigger	2.00%		0.29%	0.30%	No	
Arrear analysis	Jan-24	%	Oct-23	%	Jul-23	%
-30 days	249,534,673	69.31%	237,751,767	69.70%	242,909,456	68.47%
1-60 days	41,001,920	1.39%	26,507,167	7.77%	33,800,621	9.53%
1-90 days	12,664,659	3.52%	15,363,635	4.50%	11,306,018	3.19%
1-120days	5,962,234	1.66%	4,266,456	1.25%	9,307,313	2.62%
20+ days	50,838,741	4.12%	57,226,896	16.78%	57,457,610	16.20%
otal	360,002,228 1	00.00%	341,115,920	100.00%	354,781,019	100.00%

Cash Excess Spread Calculation	Amount
Opening Balance	
Excess cash from prior quarter	1,003,012,432
Interest income received	158,658,783
Other Income	12,235,756
Interest received on derivatives	-1,030,486
Interest on current account recovered	1,559,400
Reserve Fund Opening Balance	36,180,000
Buyback of excess spread held in assets	-
Total income	1,210,615,886
Senior expenses	(16,584,366)
Subordinated loan interest	(27,054,809)
Interest paid to noteholders	(88,282,988)
BMW	(36,180,000)
Dividend Paid	-
Total expenses	(168,102,163)
Net cash excess spread	1,042,513,722

Cumulative Static Loss and Recoveries

Non-Performing Loans and Write-offs		
Cumulative Non Performing Loans	Cumulative recoveries	Cumulative net Non-
		Performing Loans
778,772,974	444,856,158	333,916,816

Non-Performing Loans and Write-offs

Number of Non-Performing Loans during the period	Number of Non-Performing Loans as % of number of loans at Issue Date (Aug 2022)	Value of Non-Performing Loans during the period	Value of Non-Performing Loans as % of Value of Ioans at Issue Date (Aug 2022)
17	0.11%	20,985,799	7.38%
Number of Loans Written-off during the Period	Number of Written-off Loans as %	Value of Loans Written-off	Value of Written-off Loans

Number of Loans Written-off during the Period	Number of Written-off Loans as % of number of loans at Issue Date (Aug 2022)	Value of Loans Written-off during the Period	Value of Written-off Loans as % of Value of Ioans at Issue Date (Aug 2022)
34	0.22%	3,024,467	0.07%

Non-performing loans sold by the issuer during the period*	Cumulative Non-performing number of loans sold by the issuer *	Value of Non-performing loans sold by the issuer during the period*	Cumulative value of Non- performing number of loans sold by the issuer *			
-	966	-	182,698,887			
	SUMMARY					
2017	230	39,008,475	39,008,475			
2018	43	8,963,354	47,971,828			
2019	256	45,969,491	93,941,319			
2021	437	88,757,568	182,698,887			

Value of Write-offs Recovered during the period	Recoveries for the period as a % of Write-offs to date
441	0.00%

JSE Debt Listing Requirements

Programme Information		
Objective of programme	The main purpose of the con agreements, pursuant to a se	npany is to acquire the rights, title and interest in vehicle instalment s ecuritisation scheme.
Back-up Servicer	Standard Bank of South Afric	
Maximum programme size	ZAR 10 000 000 000	
Contact Person Details	Theo Mjada	theo.mjada@stonehagefleming.com

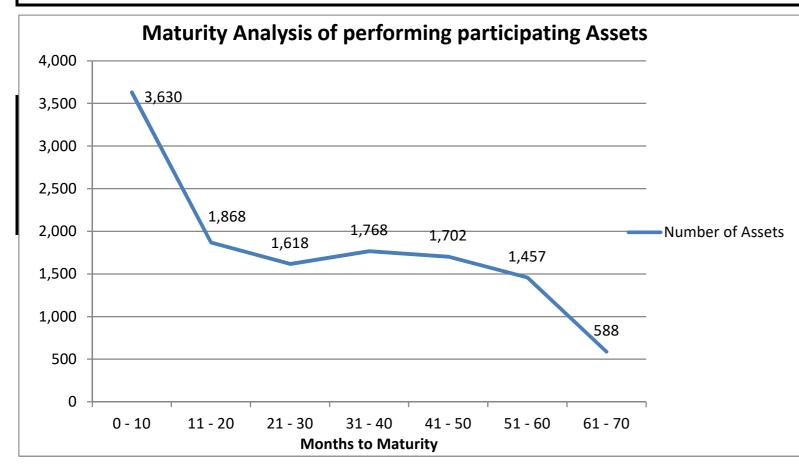
*SDI from time to time sell Non Earning Assets which have been written off 100% and have no further chance of recovery

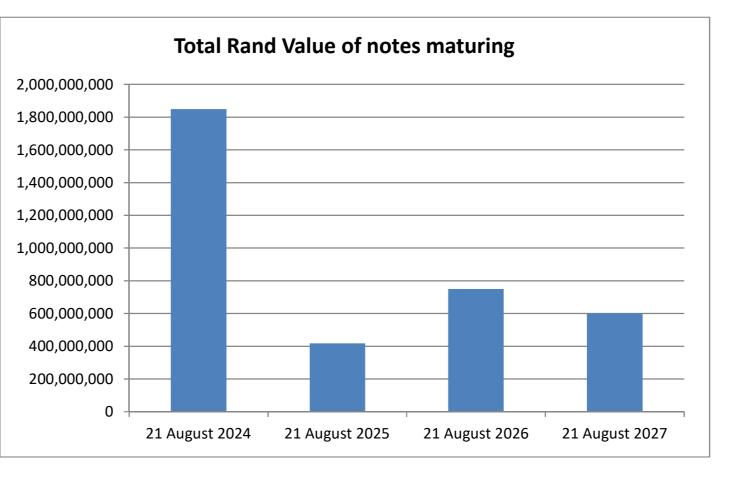
t sale

Asset Data	_
Initial number of assets - 26 August 2011	8,938
Initial value of assets - 26 August 2011	2,580,693,634
Number of assets outstanding	13,341
Average time to maturity (months)	32
Weighted average committed loan to value	89%
Weighted average current loan to value	47%
Largest asset value	1,562,650
Average asset value	297,691

Asset Analysis

New and Used breakdown: Percentage Used	49.63%
Vehicle breakdown:	
BMW	90.84%
Mini	9.16%





Liquidity Facility

Purpose of liquidity facilities	The facility services the purpose to as	sist the Issuer in meeting short-ter	m cash flow shortages or to ov	ercome market disruption
Total size of liquidity facilities	180,900,000		•	
Breakdown of liquidity facilities	Provider	Credit rating of provider	Maximum limits	Amount drawn
Super senior liquidity facility	Standard Bank of South Africa	AA (zaf)	180,900,000	0
Senior liquidity facility	N/A	N/A	N/A	N/A
Junior liquidity facility	N/A	N/A	N/A	N/A
Credit Enhancement Available to each noteholder	Yes		1	
	Voc		1	
Provider	BMW Financial Services			
Credit rating of provider	A1			
	ZAR	% of Notes Issued		
Credit enhancement limit	904,500,000	25%		
Current value of credit enhancement	904,500,000 25%			
Credit enhancement committed and not drawn	-	0%		

None